

Typical Application

For supporting small and large pipe work systems, ductwork runs & cable trays.



Dimensional Data & Product Weights

Two sizes of H Frame Set are available complete with anti vibration mats:

H Frame Set	Length (mm)	Width (mm)	Height (mm)	Weight boxed (Kg)	Part No.
SMALL	305	305	75	5.0	B6088
LARGE	450	450	100	10.0	B6089

Kit Includes*

- 2 x plastic feet
- 2 x anti vibration mats
- 2 x strut Inserts (plastic)
- 2 x angle brackets
- 4 x M10 x 25mm bolts
- 4 x M10 square channel nuts

Accommodates

41 x 41mm strut (not supplied)

Working Conditions

Suitable for internal or external applications in temperatures between -30°C to +80°C

*PLEASE NOTE THAT THE H FRAME SET IS SUPPLIED WITHOUT STRUT





STRUT INSERT

Loading

Big Foot Systems takes no responsibility for the installation of the H Frame Sets. As the strut which is needed to make a support is not supplied, the following information should be used as a guideline only.

H Frame Set (2 Feet)	Max. recommended load (Kg)	
SMALL	100	
LARGE	150	

Plastic Foot

Material - Nylon 6 B601L 30% Glass Fibre Filled

Property	Test Method ASTM	Test Method ISO Equiv	Units	Value 30%
Physical Specific gravity Water Absorbtion Mould Shrinkage (flow)	D792 D570	ISO 1183 ISO 62 ISO 2577	Kg/m³ % %	1.36 1.1 0.35
Mechanical Tensile Strength Elongation at break Flexural Strength Flexural modulus Notched Charpy Impact Unnotched Charpy Impact	D638 D638 D790 D790	ISO 527 ISO 527 ISO 178 ISO 178 ISO 179/1eA ISO 179/1eU	MPa % MPa Gpa kJ/m² kJ/m²	130 4 190 5900 45
Thermal Melting Point Vicat Softening Point Deflection Temperature	D789 D648	ISO 3146 ISO 12188 ISO 75	°C °C °C A 1.85 Mpa A 0.46 Mpa	220 210 220
Flammability UL94 m/m		ISO 75		V2

All data generated from specimens moulded in natural material, stored in a dry atmosphere (no more than 0.2% moisture). The inclusion of colour pigments or other additives may change some of the test results All technical information supplied is accurate and reliable to the best of our knowledge. The information is given without warranty or guarantee and is intended for initial guidance or comparative purposes.



Anti Vibration Mat

Quality Assurance

Raw materials are selected from ISO9002 registered suppliers

Construction

Pressure moulded using a one or two part mix, utilising milled, sieved & graded Styrene Butadiene Rubber (SBR-Recycled Rubber). Bound using a ratio of high quality moisture curing Polyurethane Pre-Polymer. Manufactured with a built in shrinkage allowance.

Safety Standards

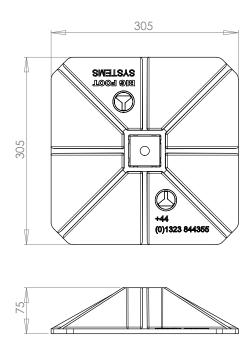
All parts of British Standard BS7188:1989 & BS5696 Part 3:1979 European Standard PR EN 1177 U.S.A. Standard ASTM F 1292-99

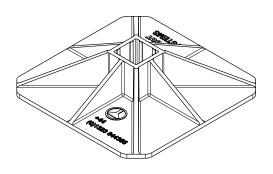
Big Foot Systems takes no responsibility for the condition of the roof on which our equipment is to be used. You must ensure that the substrate on which the Big Foot is intended for use is structurally sound enough to take the weight and point loadings we have indicated. The Big Foot products must be installed in line with the guarantees and recommendations of the manufacturer of the roofing system. The manufacturer of PVC membranes should advise on the susceptibility migration of plasticizers and specific recommendations should be adhered to so that the roof guarantee is not affected.



Technical Drawings

305mm Plastic Foot

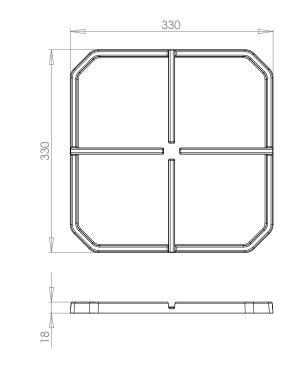


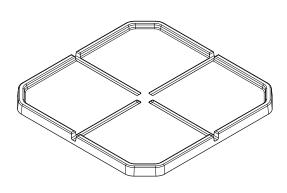




Technical Drawings

305mm Anti Vibration Mat

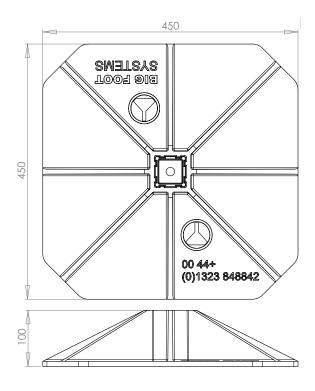


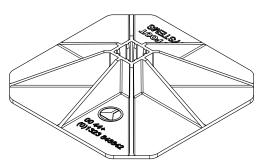




Technical Drawings

450mm Plastic Foot







Technical Drawings

450mm Anti Vibration Mat

